



Slim LED Panel (6500K)

- High quality reinforced plastic body. Applicable to many areas such as stone wool and drywall and easy to mount.
- Equipped with antireflective diffuser covers with homogenous dispersion, resistant to blenching and changing colors during its lifetime.
- LED panel luminaries with separate, energy-saving and constant current outlet drivers.

Product Details

Product Code	Type	Power (W)	Lamp Type	Luminous Flux	Dimensions (mm)	Cutout ø (mm)	Weight (kg)
LPLA21W066	Square	6	LED	360lm	120x120	105x105	0,120
LPLA21W126	Square	12	LED	850lm	170x170	155x155	0,210
LPLA21W186	Square	18	LED	1350lm	225x225	210x210	0,360

Technical Information































Panasonic

6W Square Type LED Panel - 6500K



Technical Specifications

220V - 240V

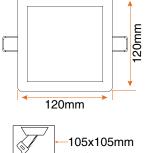
6500K 360lm

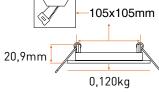
Ra > 80

- Long-lasting LED 20,000 hours
- High surge protection: 0.5kV
- Confirmed CE and IEC safety standard
- Optics: Polycarbonate diffuser

LPLA21W066







12W Square Type LED Panel - 6500K



Technical Specifications

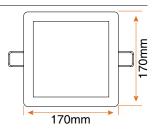
220V - 240V 6500K 850lm

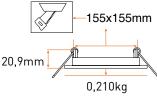
Ra > 80

- Long-lasting LED 20,000 hours
- High surge protection: 0.5kV
- Confirmed CE and IEC safety standard
- Optics: Polycarbonate diffuser

LPLA21W126

Technical Drawing





18W Square Type LED Panel - 6500K

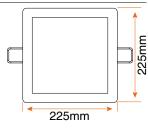
Technical Specifications

220V - 240V 6500K 1350lm

Ra > 80

- Long-lasting LED 20,000 hours
- High surge protection: 0.5kV
- Confirmed CE and IEC safety standard
- Optics: Polycarbonate diffuser

LPLA21W186



Technical Drawing

