Features

Regulated Converter

- 100-240VAC Input
- Primary side regulated
- Standard industry pinout
- Full load operation: -25 to 55°C
- No load power consumption <100mW
- Household and ITE certified

Description

The economically priced RAC05E-K series of primary-side regulated AC/DC converters is designed to meet general purpose requirements for ITE and office use as well as household applications or light industrial automation processes, with less than 0.1W no-load power consumption. The footprint is based on the most common industry standard pinning for AC/DC modules from 3W onwards, with just slightly increased height. The AC/DC modules hold UL and CB certifications to the IEC 62368-1 standard and to EN 60335-1 for household applications. Certified for full load operation from -25°C to +55°C and worldwide input voltage ranges of nominal 100-240VAC, the modules feature semi-regulated outputs with permanent short circuit and over voltage protection. With only a few additional components EN55014 and EN55032 class B limits for electromagnetic compatibility are met.

Selection Guide						
Part Number	Input Voltage Range [VAC]	Output Voltage [VDC]	Output Current [mA]	Efficiency typ. ⁽¹⁾ [%]		
RAC05E-05SK	90-264	5	1000	74		
RAC05E-12SK	90-264	12	417	78		
RAC05E-15SK	90-264	15	333	79		
RAC05E-24SK	90-264	24	208	80		

Notes:

Note1: Efficiency is tested at nominal input and full load at +25°C ambient

Model Numbering



Ordering Examples:

RAC05E-05SK 5 Watt 5Vout RAC05E-24SK 5 Watt 24Vout



RAC05E-K

5 Watt 1.46"x0.95" Single Output



















UL/IEC/EN62368-1 certified
CAN/CSA C22.2 No. 62368-1 certified
IEC/EN60335-1 certified
EN62233 certified
IEC/EN61558-1 certified
IEC/EN61558-2-16 certified
EN55032/EN55035 compliant
EN IEC 61204-3 compliant
CB Report



Series

Specifications (measured @ Ta= 25°C, nom. Vin= 230VAC, full load and after warm-up unless otherwise stated)

BASIC CHARACTERISTICS					
Parameter	Condition		Min.	Тур.	Max.
Internal Input Filter					Pi type
Nominal Input Voltage	50	/60Hz	100VAC		240VAC
Operating Range (2, 3)		-63Hz DC	90VAC 130VDC	230VAC	264VAC 370VDC
Input Current	115VAC 230VAC				250mA 100mA
Inrush Current	cold start at 25°C	115VAC 230VAC			20A 10A
No load Power Consumption					100mW
Input Frequency Range	AC Input		47Hz		63Hz
ErP Standby Mode Conformity (Output Load Capability)	Input power= 0.5W 1.0W				0.32 0.68
Minimum Load			0%		
Power Factor	115VAC 230VAC		0.55 0.45		
Start-up Time				20ms	
Rise Time				15ms	
Hold-up Time	115VAC 230VAC		8ms 20ms		
Internal Operating Frequency	100% load at nominal Vin				130kHz
Output Ripple and Noise (4)	20MHz BW	5Vout others			70mVp-p 1% of Vout

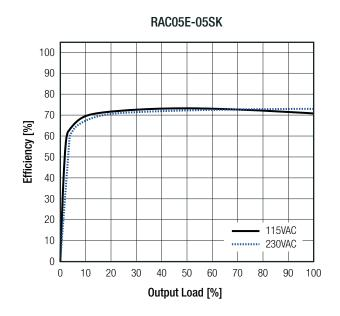
Notes:

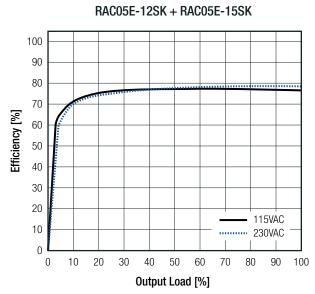
Note2: The products were submitted for safety files at AC-Input operation

Note3: Refer to "Line Derating"

Note4: Measurements are made with a 0.1µF MLCC & 10µF E-cap in parallel across output. (low ESR)

Efficiency vs. Load



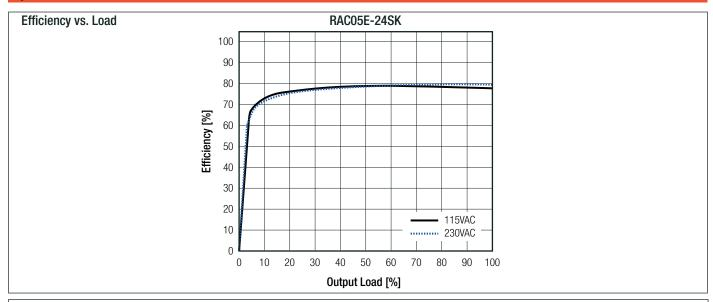


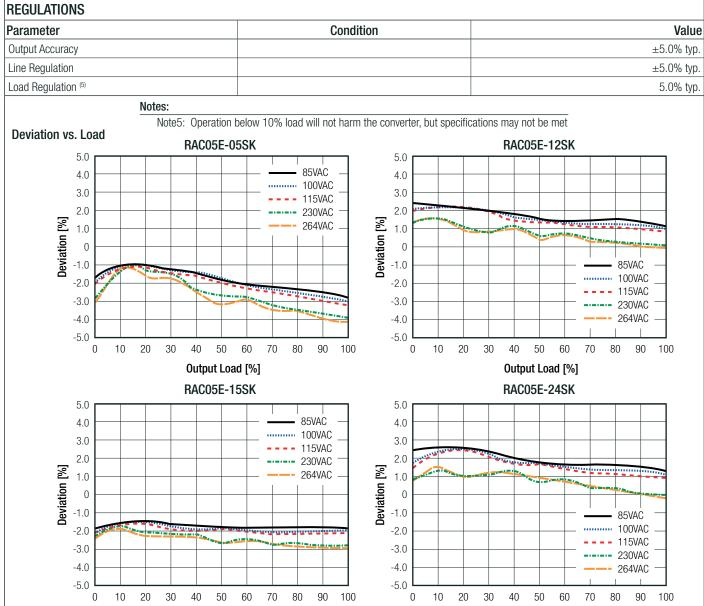
continued on next page



Series

Specifications (measured @ Ta= 25°C, nom. Vin= 230VAC, full load and after warm-up unless otherwise stated)





continued on next page

Output Load [%]

Output Load [%]



Series

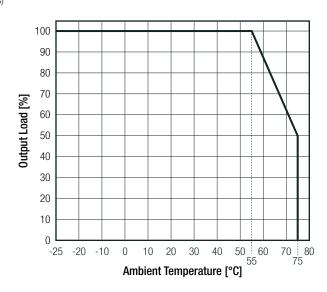
Specifications (measured @ Ta= 25°C, nom. Vin= 230VAC, full load and after warm-up unless otherwise stated)

PROTECTIONS				
Parameter		Туре		Value
Input Fuse (6)		externa	al	fusible resistor 5.1 Ω
Short Circuit Protection (SCP)		below 100	lmΩ	Hiccup mode, auto recovery
Over Voltage Category (OVC)				OVCII
Over Current Protection (OCP)				120% - 180%, hiccup mode
			according to 60335-1	3kVAC
Isolation Voltage (safety certified)	I/P to O/P	1 minute	according to 62368-1	4kVDC
			according to 61558	4.2kVAC
Insulation Grade				reinforced
Notes:				
Note6: An e	external fuse is mandator	in order to pro	tect the device in addition	on the AC input side.

ENVIRONMENTAL				
Parameter	Condition		Value	
Operating Temperature Range	full load refer to "Derating	Graph"	-25°C to +75°C	
Maximum Case Temperature			+90°C	
Temperature Coefficient			±0.05%/K	
Operating Altitude	according to 60335-1		5000m	
Operating Humidity	non-condensing		20% - 95% RH max.	
Pollution Degree			PD2	
Vibration			10-500Hz, 2G10min./1cycle, period 60min.	
VIDIALIOII			each along x,y,z axes	
MTBF	according to MIL-HDBK-217F, G.B.	+25°C	1680 x 10 ³ hours	
	according to MIL-HDBK-217F, G.B.	+40°C	1290 x 10 ³ hours	
Design Lifetime	+50°C		>40 x 10 ³ hours	

Derating Graph

(@ Chamber and natural convection 0.1m/s)





Series

Specifications (measured @ Ta= 25°C, nom. Vin= 230VAC, full load and after warm-up unless otherwise stated)

ertificate Type (Safety)	Report No	ımher	Standard
udio/Video, information and communication technology equipment - Part 1: Safety	Порогени	4111001	UL62368-1:2014
equirements	E491408-A6	6016-UL	CAN/CSA-C22.2 No. 62368-1:2014
udio/Video, information and communication technology equipment - Safety requirements (CB Scheme)	E491408-A60	017-CB-1	IEC62368-1:2014 2nd Edition
udio/Video, information and communication technology equipment - Safety requirements (LVD)	E491408-A6	015-IT-1	EN62368-1:2014 + A11:2017
ousehold and similar electrical appliances – Safety – Part 1: General requirements CB Scheme)			IEC60335-1:2010 5th Edition + C1:2016
ousehold and similar electrical appliances — Safety — Part 1: General requirements VD)	LCS200820	0072AS	EN60335-1:2012 + A11:2014+A13:2017+A :2019+A2:2019+A14:2019
leasurement methods for electromagnetic fields of household appliances and similar opparatus with regard to human exposure			EN62233:2008
afety of power transformers, power supplies, reactors and similar products for supply oltages up to 1100 V (CB Scheme)		1.004	IEC61558-1:2005 2nd Edition + A1:2009
afety of power transformers, power supplies, reactors & similar products for supply oltages up to 1100 V Part 2: Particular requirements (CB Scheme)	- NN20TGS	J-001	IEC61558-2-16:2009 1st Edition + A1:2013
afety of power transformers, power supplies, reactors and similar products for supply oltages up to 1100 V		0.001	EN61558-1:2005 + A1:2009
afety of power transformers, power supplies, reactors & similar products for supply oltages up to 1100 V Part 2: Particular requirements	- NN20UK5	6-001	EN61558-2-16:2009 + A1:2013
oHS2			RoHS 2011/65/EU + AM2015/863
MC Compliance (Industrial)	Condit	ion	Standard / Criterion
lectromagnetic compatibility of multimedia equipment - Emission requirements			EN55032:2015, Class A/E
lectromagnetic compatibility of multimedia equipment – Immunity requirements			EN55035:2017
SD Electrostatic Discharge Immunity Test	Air: ± 2, 4 Contact: ±		IEC61000-4-2:2008, Criteria E EN61000-4-2:2009, Criteria E
adiated, Radio-Frequency, Electromagnetic Field Immunity Test	3V/m: 80-10 1800MHz, 2 3500MHz, 5	000MHz 600MHz	IEC/EN61000-4-3:2006+A2:2010 Criteria A
ast Transient and Burst Immunity	AC Port:	±1kV	IEC/EN61000-4-4:2012, Criteria E
urge Immunity	AC Power Po	ort: ±1kV	IEC61000-4-5:2014, Criteria E EN61000-4-5:2014+A1:2017, Criteria E
nmunity to Conducted Disturbances, Induced by Radio-Frequency Fields	3Vrms: 0.15 3-1Vrms: 10 1Vrms: 30-)-30MHz	IEC61000-4-6:2013, Criteria A EN61000-4-6:2014+AC:2015, Criteria A
ower Magnetic Field Immunity	1A/n	n	IEC61000-4-8:2009, Criteria A EN61000-4-8:2010, Criteria A
	Voltage Dine.	100%	IEC61000-4-11:2004, Criteria E EN61000-4-11:2004+A1:2017, Criteria E
oltage Dips and Interruption	Voltage Dips:	30%	IEC61000-4-11:2004, Criteria (EN61000-4-11:2004+A1:2017, Criteria (
	Interruptions:	100%	IEC61000-4-11:2004, Criteria (EN61000-4-11:2004+A1:2017, Criteria (
MC Compliance (Low Voltage PSU)	Condit	ion	Standard / Criterion
ow voltage power supplies, d.c. output Part 3: Electromagnetic compatibility (EMC)			EN IEC 61204-3:2018, Class A/E
SD Electrostatic Discharge Immunity Test	Air: ± 2, 4, 8kV Contact: ±2, 4kV		IEC61000-4-2:2008, Criteria E EN61000-4-2:2009, Criteria E



Series

Specifications (measured @ Ta= 25°C, nom. Vin= 230VAC, full load and after warm-up unless otherwise stated)

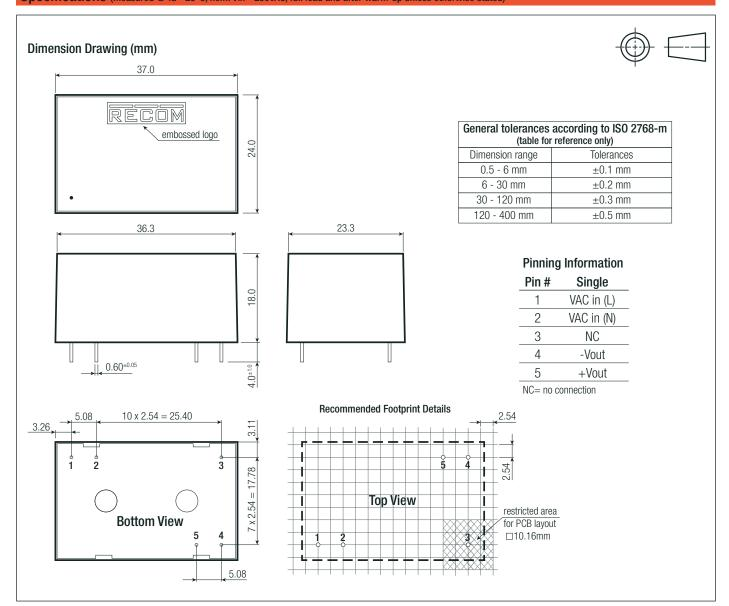
EMC Compliance (Low Voltage PSU)	Condition		Standard / Criterion
Radiated, Radio-Frequency, Electromagnetic Field Immunity Test	10V/m: 80-1000MHz 3V/m: 1400-2000MHz 1V/m: 2000-2700MHz		IEC/EN61000-4-3:2006+A2:2010, Criteria A
Fast Transient and Burst Immunity	AC Port: ±2kV		IEC/EN61000-4-4:2012, Criteria B
Surge Immunity	AC Power	Port: ±1kV	IEC61000-4-5:2014, Criteria B EN61000-4-5:2014+A1:2017, Criteria B
Immunity to Conducted Disturbances, Induced by Radio-Frequency Fields	10Vrms: 0.15-80MHz		IEC61000-4-6:2013, Criteria A EN61000-4-6:2014+AC:2015, Criteria A
Power Magnetic Field Immunity	30A/m		IEC61000-4-8:2009, Criteria A EN61000-4-8:2010, Criteria A
	Voltage Dips:	100% (0.5P; 1.0P)	IEC61000-4-11:2004, Criteria B EN61000-4-11:2004+A1:2017, Criteria B
Voltage Dips and Interruption	voltage Dips.	20%, 30%, 60%	IEC61000-4-11:2004, Criteria C EN61000-4-11:2004+A1:2017, Criteria C
	Interruptions:	100%	IEC61000-4-11:2004, Criteria C EN61000-4-11:2004+A1:2017, Criteria C
Limits of Voltage Fluctuations & Flicker			EN61000-3-3:2013+A1:2019
Limitations on the amount of electromagnetic interference allowed from digital and electronic devices			FCC 47 CFR Part 15 Subpart B, Class B
Limitations on the amount of electromagnetic interference allowed from digital and electronic devices, industrial, scientific, and medical equipment			FCC 47 CFR Part 18

Parameter	Туре	Value
	case/baseplate	black plastic, (UL94 V-0)
Material	potting	PU, (UL94 V-0)
	PCB	FR4, (UL94 V-0)
Dimension (LxWxH)		37.0 x 24.0 x 18.0mm
Weight		26.4g typ



Series

Specifications (measured @ Ta= 25°C, nom. Vin= 230VAC, full load and after warm-up unless otherwise stated)



PACKAGING INFORMATION				
Parameter	Туре	Value		
Packaging Dimension (LxWxH)	tube	490.0 x 26.6 x 25.3mm		
Packaging Quantity		12pcs		

The product information and specifications may be subject to changes even without prior written notice. The product has been designed for various applications; its suitability lies in the responsibility of each customer. The products are not authorized for use in safety-critical applications without RECOM's explicit written consent. A safety-critical application is an application where a failure may reasonably be expected to endanger or cause loss of life, inflict bodily harm or damage property. The applicant shall indemnify and hold harmless RECOM, its affiliated companies and its representatives against any damage claims in connection with the unauthorized use of RECOM products in such safety-critical applications.