Features

Regulated Converter

- 100-240VAC Input
- Primary side regulated
- EI-30 transformer pinout
- Full load operation: -25 to 55°C
- No load power consumption <100mW
- Household and ITE certified

Description

The economically priced RAC05E-KT series of primary side regulated AC/DC converters is designed to meet general purpose requirements for ITE and office use as well as household applications or light industrial automation processes, with less than 0.1W no load power consumption. The footprint is based on the common industry standard pinning for El30 transformers and AC/DC modules such as the RAC05-K/277 Series for enhanced performance. The RAC05E-KT modules hold UL and CB certifications to IEC 62368-1 standard and to EN 60335-1 for household applications. Certified for full load operation from -25°C to +55°C and worldwide input voltage ranges of nominal 100-240VAC, the modules feature a semi regulated output with permanent short circuit and over voltage protection. Without external components the series meets EN 55014, EN 55032 class B and FCC15 limits for worldwide electromagnetic compatibility.

Selection Guide)			
Part Number	Input Voltage Range [VAC]	Output Voltage [VDC]	Output Current [mA]	Efficiency typ. ⁽¹⁾ [%]
RAC05E-04SKT	90-264	4	1250	72
RAC05E-05SKT	90-264	5	1000	74
RAC05E-12SKT	90-264	12	417	78
RAC05E-15SKT	90-264	15	333	79
RAC05E-24SKT	90-264	24	208	80

Notes:

Note1: Efficiency is tested at nominal input and full load at +25°C ambient

Model Numbering



Ordering Examples:

RAC05E-04SKT 5 Watt 4Vout RAC05E-24SKT 5 Watt 24Vout



RAC05E-KT

5 Watt 1.07"x1.26" Single Output



















UL/IEC/EN62368-1 certified
CAN/CSA C22.2 No. 62368-1 certified
IEC/EN60335-1 certified
EN62233 certified
IEC/EN61558-1 certified
IEC/EN61558-2-16 certified
EN55032/EN55035 compliant
EN IEC 61204-3 compliant
CB Report



Series

Specifications (measured @ Ta= 25°C, nom. Vin= 230VAC, full load and after warm-up unless otherwise stated)

BASIC CHARACTERISTICS					
Parameter	Conc	Condition		Тур.	Max.
Internal Input Filter					Pi type
Nominal Input Voltage	50/6	60Hz	100VAC		240VAC
Operating Range (2, 3)		63Hz IC	90VAC 130VDC	230VAC	264VAC 370VDC
Input Current		VAC VAC			250mA 100mA
Inrush Current	cold start at 25°C	115VAC 230VAC			20A 10A
No load Power Consumption					100mW
Input Frequency Range	AC I	AC Input			63Hz
ErP Standby Mode Conformity (Output Load Capability)	Input power=	Input power= 0.5W 1.0W			0.32 0.68
Minimum Load			0%		
Power Factor		115VAC 230VAC			
Start-up Time				20ms	
Rise Time				15ms	
Hold-up Time		115VAC 230VAC			
Internal Operating Frequency	100% load a	t nominal Vin			130kHz
Output Ripple and Noise (4)	20MHz BW	4Vout & 5Vout others			70mVp-p 1% of Vout

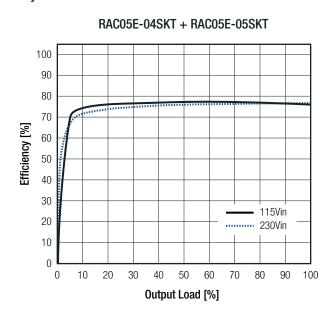
Notes:

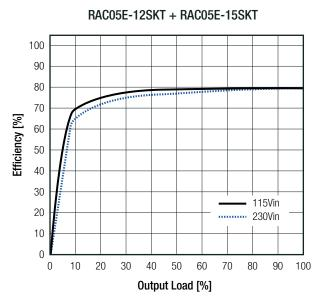
Note2: The products were submitted for safety files at AC-Input operation

Note3: Refer to "Line Derating"

Note4: Measurements are made with a 0.1µF MLCC & 10µF E-cap in parallel across output. (low ESR)

Efficiency vs. Load

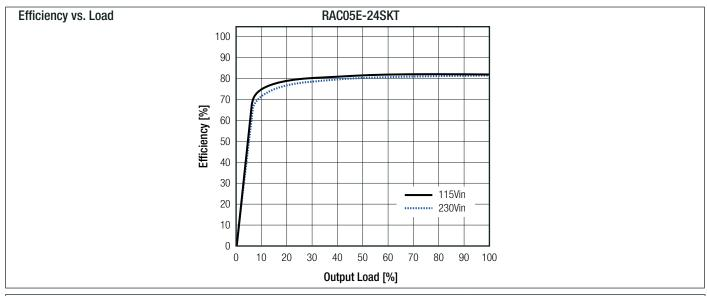




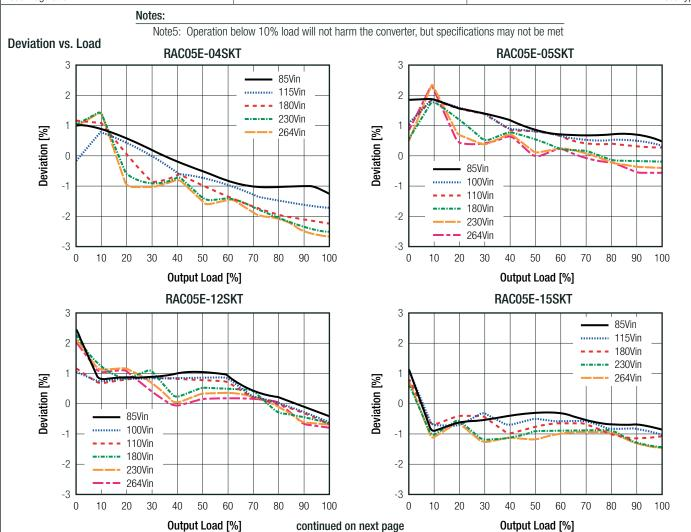
continued on next page



Series

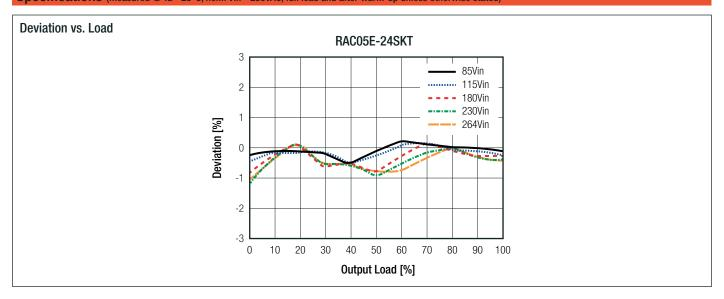


REGULATIONS			
Parameter		Condition	Valu
Output Accuracy			±3.0% typ
Line Regulation			±2.0% typ
Load Regulation (5)			2.0% typ
D	Notes: Note5: Operation below 10% load	will not harm the converter, but sp	ecifications may not be met
Deviation vs. Load	RAC05E-04SKT	2	RAC05E-05SKT





Series

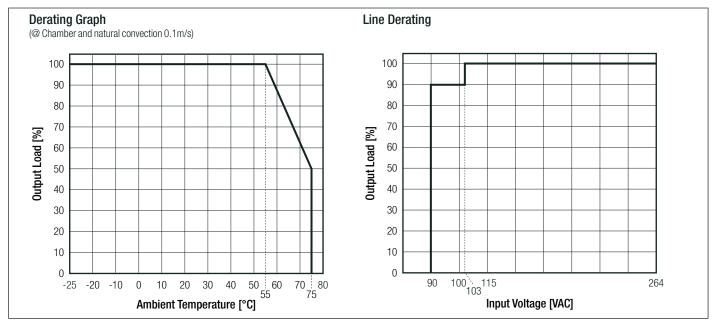


PROTECTIONS					
Parameter		Туре		Value	
Input Fuse		interna	I	fusible resistor 5.1Ω	
Short Circuit Protection (SCP)		below 100m Ω		Hiccup mode, auto recovery	
Over Voltage Category (OVC)				OVCII	
Over Current Protection (OCP)				120% - 180%, hiccup mode	
			according to 60335-1	3kVAC	
Isolation Voltage (safety certified)	I/P to O/P	1 minute	according to 62368-1	2877Vrms	
			according to 61558	4.2kVAC	
Insulation Grade				reinforced	

ENVIRONMENTAL					
Parameter	Condition		Value		
Operating Temperature Range	full load refer to "Derating of	Graph"	-25°C to +75°C		
Maximum Case Temperature			+90°C		
Temperature Coefficient			±0.05%/K		
Operating Altitude			5000m		
Operating Humidity	non-condensing		20% - 95% RH max.		
Pollution Degree			PD2		
Vibration			10-500Hz, 2G10min./1cycle, period 60min.		
VIDIALIOII			each along x,y,z axes		
MTBF	according to MIL-HDBK-217F, G.B.	+25°C	2250 x 10 ³ hours		
IVIIDI	according to MIE-HDBK-2171, G.B.	+40°C	2140 x 10 ³ hours		
Design Lifetime	230VAC/60Hz and full load	+50°C	>40 x 10 ³ hours		
continued on next page					



Series



SAFETY AND CERTIFICATIONS		
Certificate Type (Safety)	Report Number	Standard
Audio/Video, information and communication technology equipment - Part 1: Safety requirements	E518942-A6003-UL	UL62368-1:2014 CAN/CSA-C22.2 No. 62368-1:2014
Audio/Video, information and communication technology equipment - Safety requirements (CB Scheme)		IEC62368-1:2014 2nd Edition
Audio/Video, information and communication technology equipment - Safety requirements (LVD)	E518942-A6003-CB-1	EN62368-1:2014 + A11:2017
Household and similar electrical appliances – Safety – Part 1: General requirements (CB Scheme)		IEC60335-1:2010 5th Edition + C1:2016
Household and similar electrical appliances — Safety — Part 1: General requirements (LVD)	LCS200820072AS	EN60335-1:2012 + A11:2014+A13:2017+A1 :2019+A2:2019+A14:2019
Measurement methods for electromagnetic fields of household appliances and similar apparatus with regard to human exposure		EN62233:2008
Safety of power transformers, power supplies, reactors and similar products for supply voltages up to $1100V$ (CB Scheme)	- NN20TGSJ-001	IEC61558-1:2005 2nd Edition + A1:2009
Safety of power transformers, power supplies, reactors & similar products for supply voltages up to 1100 V Part 2: Particular requirements (CB Scheme)	NINZUTGSJ-00T	IEC61558-2-16:2009 1st Edition + A1:2013
Safety of power transformers, power supplies, reactors and similar products for supply voltages up to 1100 $\mbox{\ensuremath{V}}$	- NN20UK56-001	EN61558-1:2005 + A1:2009
Safety of power transformers, power supplies, reactors & similar products for supply voltages up to 1100 V Part 2: Particular requirements	- ININZUUN30-UUT	EN61558-2-16:2009 + A1:2013
RoHS2		RoHS 2011/65/EU + AM2015/863
EMC Compliance (Industrial)	Condition	Standard / Criterion
Electromagnetic compatibility of multimedia equipment - Emission requirements		EN55032:2015, Class A/B
Electromagnetic compatibility of multimedia equipment – Immunity requirements		EN55035:2017
ESD Electrostatic Discharge Immunity Test	Air: ± 2, 4, 8kV Contact: ±2, 4kV	IEC61000-4-2:2008, Criteria B EN61000-4-2:2009, Criteria B
Radiated, Radio-Frequency, Electromagnetic Field Immunity Test	3V/m: 80-1000MHz 1800MHz, 2600MHz 3500MHz, 5000MHz	IEC/EN61000-4-3:2006+A2:2010, Criteria A
continued on next	nage	



Series

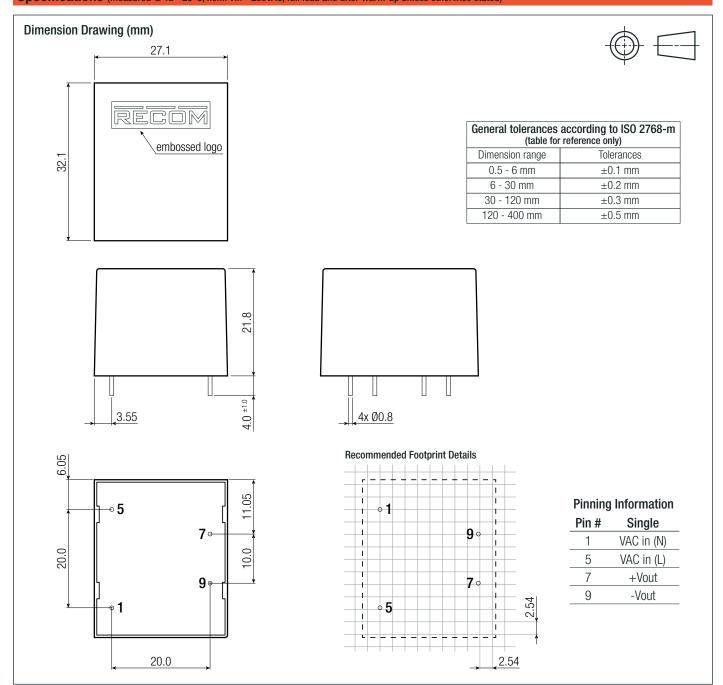
EMC Compliance (Industrial)	Condition		Standard / Criterion
Fast Transient and Burst Immunity	AC Port: ±1kV		IEC/EN61000-4-4:2012, Criteria B
Surge Immunity	AC Power Port: ±1kV		IEC61000-4-5:2014, Criteria B EN61000-4-5:2014+A1:2017, Criteria B
Immunity to Conducted Disturbances, Induced by Radio-Frequency Fields	3-1Vrms:	15-10MHz 10-30MHz 0-80MHz	IEC61000-4-6:2013, Criteria A EN61000-4-6:2014+AC:2015, Criteria A
Power Magnetic Field Immunity	1A	/m	IEC61000-4-8:2009, Criteria A EN61000-4-8:2010, Criteria A
	Valtaga Dina	100%	IEC61000-4-11:2004, Criteria B EN61000-4-11:2004+A1:2017, Criteria B
Voltage Dips and Interruption	Voltage Dips:	30%	IEC61000-4-11:2004, Criteria C EN61000-4-11:2004+A1:2017, Criteria C
	Interruptions:	100%	IEC61000-4-11:2004, Criteria C EN61000-4-11:2004+A1:2017, Criteria C
EMC Compliance (Low Voltage PSU)	Conc	dition	Standard / Criterion
Low voltage power supplies, d.c. output Part 3: Electromagnetic compatibility (EMC)	00		EN IEC 61204-3:2018, Class A/B
	Air: ± 2, 4, 8kV Contact: ±2, 4kV		IEC61000-4-2:2008, Criteria B
ESD Electrostatic Discharge Immunity Test			EN61000-4-2:2009, Criteria B
Radiated, Radio-Frequency, Electromagnetic Field Immunity Test	10V/m: 80-1000MHz 3V/m: 1400-2000MHz 1V/m: 2000-2700MHz		IEC/EN61000-4-3:2006+A2:2010, Criteria A
Fast Transient and Burst Immunity	AC Port: ±2kV		IEC/EN61000-4-4:2012, Criteria B
Surge Immunity	AC Power Port: ±1kV		IEC61000-4-5:2014, Criteria B EN61000-4-5:2014+A1:2017, Criteria B
Immunity to Conducted Disturbances, Induced by Radio-Frequency Fields	10Vrms: 0.15-80MHz		IEC61000-4-6:2013, Criteria A EN61000-4-6:2014+AC:2015, Criteria A
Power Magnetic Field Immunity	30A/m		IEC61000-4-8:2009, Criteria A EN61000-4-8:2010, Criteria A
	Valtaga Dina	100% (0.5P; 1.0P)	IEC61000-4-11:2004, Criteria B EN61000-4-11:2004+A1:2017, Criteria B
Voltage Dips and Interruption	Voltage Dips:	20%, 30%, 60%	IEC61000-4-11:2004, Criteria C EN61000-4-11:2004+A1:2017, Criteria C
	Interruptions:	100%	IEC61000-4-11:2004, Criteria C EN61000-4-11:2004+A1:2017, Criteria C
Limits of Voltage Fluctuations & Flicker			EN61000-3-3:2013+A1:2019
Limitations on the amount of electromagnetic interference allowed from digital and electronic devices			FCC 47 CFR Part 15 Subpart B, Class B
Limitations on the amount of electromagnetic interference allowed from digital and electronic devices, industrial, scientific, and medical equipment			FCC 47 CFR Part 18

DIMENSION AND PHYSICAL CHARACTERISTICS				
Parameter	Туре	Value		
	case/baseplate	black plastic, (UL94 V-0)		
Material	potting	PU, (UL94 V-0)		
	PCB	FR4, (UL94 V-0)		
Dimension (LxWxH)		27.1 x 32.1 x 21.8.0mm		
Weight		26.4g typ.		
continued on next page				



Series

Specifications (measured @ Ta= 25°C, nom. Vin= 230VAC, full load and after warm-up unless otherwise stated)



PACKAGING INFORMATION					
Parameter	Туре	Value			
Packaging Dimension (LxWxH)	tube	466.0 x 29.3 x 30.4mm			
Packaging Quantity		12pcs			

The product information and specifications may be subject to changes even without prior written notice. The product has been designed for various applications; its suitability lies in the responsibility of each customer. The products are not authorized for use in safety-critical applications without RECOM's explicit written consent. A safety-critical application is an application where a failure may reasonably be expected to endanger or cause loss of life, inflict bodily harm or damage property. The applicant shall indemnify and hold harmless RECOM, its affiliated companies and its representatives against any damage claims in connection with the unauthorized use of RECOM products in such safety-critical applications.