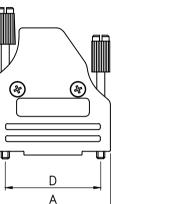
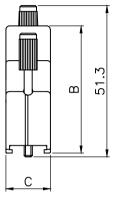
THIS IS A C.A.D. GENERATED DRAWING DO NOT MAKE MANUAL REVISIONS TO MASTER.

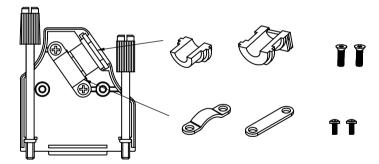
BACKSHELL KIT INCLUDES:

- (2)BACKSHELL HALVES
- (1)GROMMET
- (2)JACKSCREWS
- (2)SHELLSCREWS
- (2)CLAMPSCREWS
- (1)METAL CLAMP
- (1)METAL CLAMP FLAT









ORDERING INFORMATION:

SIZE

9

15

25

37

SIZE	P/N - KITTED	PRODUCT CODE	
9-WAY	6560-0139-11	MHDM35-9-K	
15-WAY	6560-0139-12	MHDM35-15-K	
25-WAY	6560-0139-13	MHDM35-25-K	
37-WAY	6560-0139-14	MHDM35-37-K	

* UNLESS OTHERWISE SPECIFIED TOLERANCES

DIMENSIONS(mm/in)

 $.X \pm 0.5$

B ±1.6 ±.063

43.0

1.693

43.0

1.693

48.0

1.890

53.0

2.087

C ±1.6 ±.063

15.5

0.610

15.5

0.610

15.5

0.610

15.5

0.610

D ±.50 ±.020

33.32

1.312

47.04

1.852

63.50

2.500

ON DECIMAL IS: ANGLE ± 1°

A ±.50

32.0

1.260 40.4

1.591

54.0

2.126

70.5

2.776

UNIT: MM

PLATING: GROMMET: COLOR SCREW: CLAMP: OPERATING TEMP:

BACKSHELL: MATERIAL:

DIE CAST ZINC ALLOY NICKEL PLATED THERMOPLASTIC ABS NATURAL NICKEL PLATED STEEL, ZINC PLATED STEEL, SHEET, NICKEL PLATED -40°C TO +120°C

THESE DRAWINGS AND SPECIFICATIONS ARE THE PROPERTY OF MH CONNECTORS LTD. AND SHALL NOT BE REPRODUCED, COPIED OR USED AS THE BASIS FOR THE MANUFACTURE OR SALE OF APPARATUS WITHOUT WRITTEN PERMISSION.

DRAWN			DATE				
HALEY		01-11-14					
	APPROVED		DATE				
DAMIEN			03-11-14				
	SCALE	SHEET	OF	REV:			
	ı	I		ı			



THIS SERIES FULLY CONFORMS TO THE EUROPEAN UNION DIRECTIVES 2002/95/EC AND 2002/96/EC FOR RoHS COMPLIANCY.



MH CONNECTORS LTD.