

Surface Mount Type TACT Switch<sup>M</sup> > SKRA Series > SKRAAKE010

# 6.2mm Square Type with Middle-travel (Surface Mount) SKRA Series

| <u>Dimensions</u> | <u>Land Dimensions</u> | <u>Circuit Diagram</u> | <u>Packing Specifications</u> |

Soldering Conditions



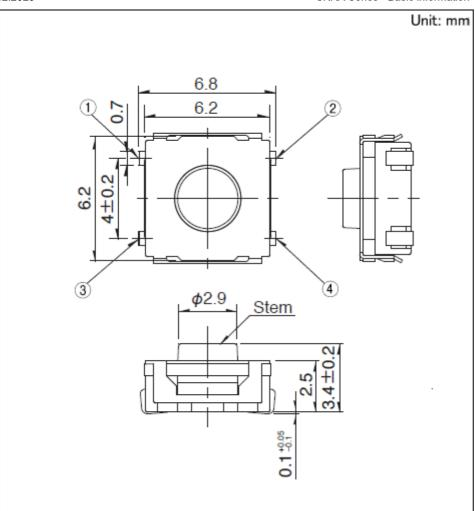
Part number <u>Series Common Info</u> SKRAAKE010



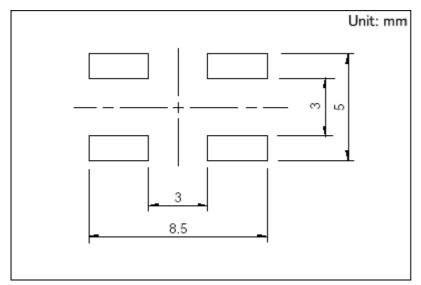
Туре	Surface mount
Operating force	2.45N
Operating direction	Top push
Travel	0.3mm
Operating life (50mA 12V DC)	100,000 cycles
Initial contact resistance	$100 \text{m}\Omega$ max.
Protective structure	IP67 equivalent
Stem color	White

7.02.2020		SKRA Series - Basic information
Series type		Sharp feeling type
Operating temp range	perature	-30°C to +85°C
Rating (max.)		50mA 12V DC
Rating (min.)		10µA 1V DC
Electrical performance	Insulation resistance	$100 M\Omega$ min. 100V DC for 1min.
	Voltage proof	250V AC for 1 min.
Durability	Vibration	10 to 55 to 10Hz/min., the amplitude is 1.5mm for all the frequencies, in the 3 direction of X, Y and Z for 2 hours respectively
	Cold	$-30 \pm 2^{\circ}$ C for 96h
Environmental	Dry heat	$80 \pm 2^{\circ}$ C for 96h
performance	Damp heat	60±2°C, 90 to 95%RH for 96h
Minimum order unit (pcs.)		Japan 3,000
		Export 3,000

# Dimensions

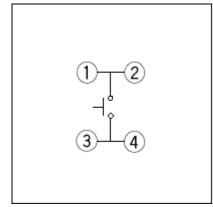


### Land Dimensions



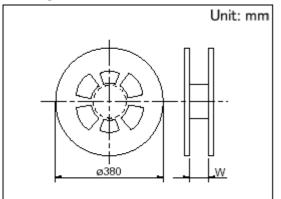
Viewed from mounting face.

# **Circuit Diagram**



### **Packing Specifications**





	1 reel	3,000
Number of	1 case / Japan	30,000
packages (pcs.)	1 case / export packing	30,000
Reel width W(mm)		13.5
Tape width (mm)		12
Export package measurements (mm)		$395 \times 395 \times 205$

# **Soldering Conditions**

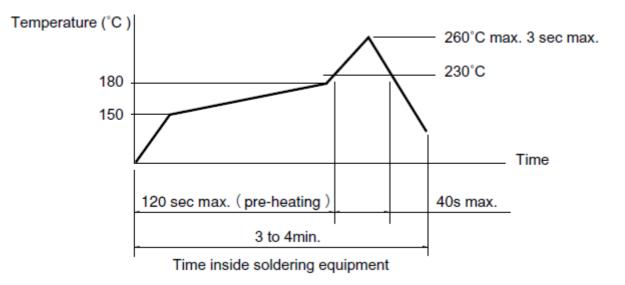
#### **Condition for Reflow**

- 1. Heating method
- Double heating method with infrared heater.
- 2. Temperature measurement

Thermocouple 0.1 to 0.2  $\Phi$  CA(K) or CC(T) at solder joints (copper foil surface). A heat

resisting tape should be used for fix measurement.

3. Temperature profile



(1) The above temperature shall be measured of the top of switch. There are cases where PC board's temperature greatly differs from that of the switch, depending on the material, size, thickness of PC board's and others. Care, should be taken to prevent the switch's surface temperature from exceeding 260°C.

(2) Soldering conditions differ depending on reflow soldering machines. Prior verification of soldering condition is highly recommended.

#### **Manual Soldering**

ItemsConditionSoldering temperature350°C max.Duration of soldering3s max.Capacity of soldering iron60W max.

- 1. Do not washing the TACT Switch<sup>™</sup>.
- 2. Prevent flux penetration from the top side of the TACT switch<sup>™</sup>.
- 3. Switch terminals and a PC board should not be coated with flux prior to soldering.
- 4. The second soldering should be done after the switch returns to normal temperature.

#### Notes are common to this series/models.

- 1. This site catalog shows only outline specifications. When using the products, please obtain formal specifications for supply.
- 2. Please place purchase orders for taping products per minimum order unit (1 reel or a case).
- 3. For  $\phi$  330mm diameter reel requirements, please contact us.

4. This products can be used in vehicles.

Although these products are designed to perform over a wide operating temperature range, please ensure that you receive and read the formal delivery specifications before use.

5. Protective structure :

Assumes the switch is left alone without being operated. Under the specified conditions, dust and water ingress with a significant impact on the switch's on-off function is prevented.

IP67 • IP68 dust and water resistance is guaranteed for the switch alone and performance may not be guaranteed depending on the mounting conditions and usage.

#### **Inquiries about Products**

<u>Inquiry</u>

COPYRIGHT© 2020 ALPS ALPINE CO., LTD