POSB24100A-E1 24V / 1A Wall mounted type AC/DC adar Control of the second secon	· Protections:	 Features: Universal AC input / Full range ErP step II / CEC level VI compliance No load power consumption P < 0.075W Overload / Short circuit / Over Voltage FC I C C I I I I I I I I I I I I I I I I
MODEL	POSB24100A-E1/U1/U2/A3	
OUTPUT		
Rated Voltage	24V	
Rated Current	1A	
Current Range	0÷1A	
Rated Power	24W	
Line Regulation	± 1%	
Load Regulation	± 5%	
Tolerance	±8%	
Ripple & Noise (max.)	120mV _{P-P}	
Setup, Rise Time	5000ms, 30ms / 230VAC at full load	
Hold up Time (typ.)	4ms / 230VAC at full load	
INPUT		
Voltage Range	90 ÷ 264VAC	
Frequency Range	47 ÷ 63Hz	
Efiiciency (typ.)	86,1%	
AC Current (typ.)	0.3A / 230VAC	
No load Power Consumption (max.)	0.075W	

PROTECTIONS	
Overload	Range: 105-200%
	Auto-recovery.
Short Circuit	Type: hiccup mode, auto-recovery.
Over Voltage	Type: auto-recovery.

POSB24100A-E1/U1/U2/A3 series

24V / 1A Wall mounted type AC/DC adaptor with plug EU/UK/US/AU



WORKING ENVIRONMENT		
Working Temperature	-10°C ÷ 45°C	
Working Humidity	10 ÷ 90% RH non-condensing	
Storage Temperature and Humidity	-20°C ÷ 60°C, 5 ÷ 90% RH non-condensing	

SAFETY and EMC REGULATIONS

Safety Standards	Compliance to EN 60950-1
Withstand Voltage	IN/OUT: 3.6kVAC
Isolation Resistance	IN/OUT: 50MΩ/500VDC/25°C/70%
EMC Emission	Compliance to EN55032, FCC PART 15B, AS/NZS CISPR22
EMC Immunity	Compliance to EN61000-4-2, -3, -4, -5
Harmonic Current	Compliance to EN61000-3-3; EN61000-3-2

OTHERS

DC wire and plug

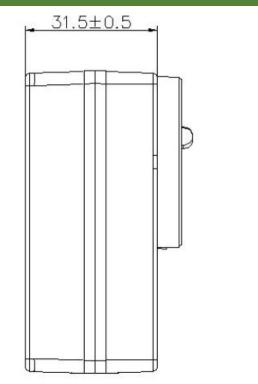
Wire: 20AWG*2C, length = 1200mm

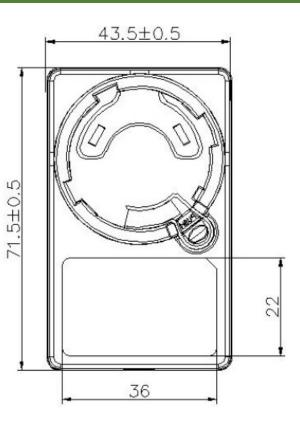
150g / 71.5 x 43.5 x 31.5mm (L x W x H)

Plug: 2.1/5.5, positive inside

Net Weight / Dimensions

MECHANICAL SPECIFICATION



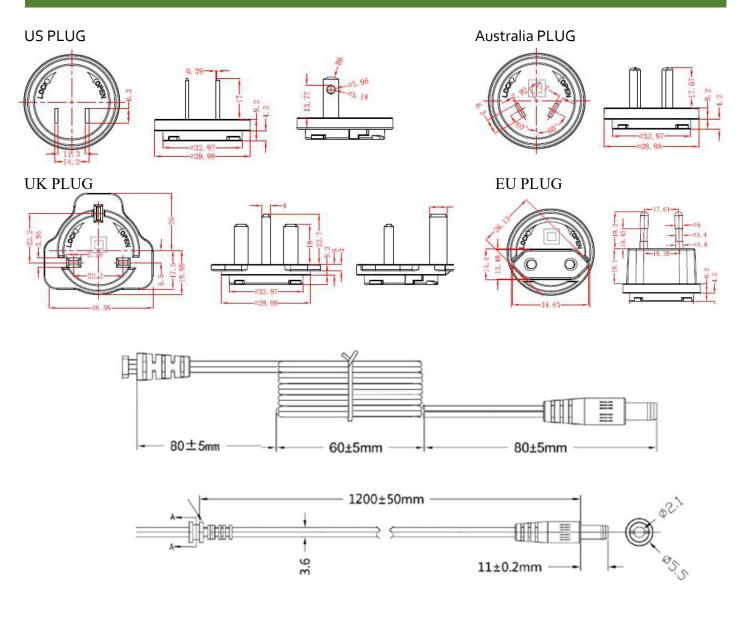


POSB24100A-E1/U1/U2/A3 series

24V / 1A Wall mounted type AC/DC adaptor with plug EU/UK/US/AU



MECHANICAL SPECIFICATION:



 $1. \ \text{All parameters NOT specially mentioned are measured at 230 VAC input, rated load and 25^\circ C of ambient temperature.}$

2. Ripple & noise are measured at 20MHz of bandwidth by using a $12^{"}$ twisted pair-wire terminated with a 0.1μ F i 47μ F parallel capacitor.

3. Tolerance includes set up tolerance, line regulation and load regulation.

4. Setup and rise time is measured from 0 to 90% rated output voltage.

5. Power supply is considered as component not indented to apply by end-user. Power supply meets safety and EMC standards however the final equipment with power supply must be re-quality to comply with EMC Directives.