POSC12100A-WH-2555 series

12V / 1A Wall mounted type AC/DC adaptor



- Universal AC input / Full range
- ErP step II / CEC level VI compliance
 - MTBF > 100.000 h
- Protections: Overload / Short circuit / Over Voltage











ELECTRICAL SPECIFICATION

MODEL	POSC12100A-WH-2555	
ОИТРИТ		
Rated Voltage	12V	
Rated Current	1A	
Current Range	0 ÷ 1A	
Rated Power	12W	
Line Regulation	± 5%	
Load Regulation	± 5%	
Tolerance [3]	± 8%	
Ripple & Noise (max.) [2]	200mV _{P-P}	
Rise Time [4]	100ms / 230VAC at 10% to 90% load	
Hold up Time (typ.)	3ms / 230VAC at full load	

INPUT	
Voltage Range	90 ÷ 264VAC
Frequency Range	47 ÷ 63Hz
Efiiciency (typ.)	82.96% - Input115/230Vac / Average(25%+50%+75%+100%)/4
AC Current (typ.)	0.4A / 230VAC
No load Power Consumption (max.)	<0.10W

PROTECTIONS	
Overload	1.1A-1.8A
	Auto-recovery.
Short Circuit	Type: hiccup mode, auto-recovery.
Over Voltage	Type: auto-recovery.

POSC12100A-WH-2555 series



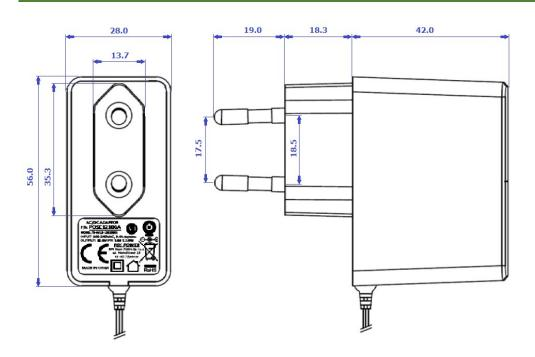
12V / 1A Wall mounted type AC/DC adaptor

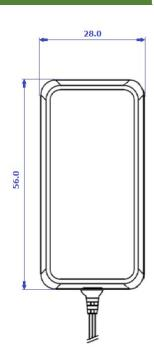
WORKING ENVIRONMENT		
Working Temperature	-5°C ÷ 40°C	
Working Humidity	5 ÷ 95% RH non-condensing	
Storage Temperature and Humidity	-40°C ÷ 85°C, 5 ÷ 90% RH non-condensing	

SAFETY and EMC REGULATIONS	
Safety Standards	Compliance to EN 62368
Withstand Voltage	IN/OUT: 3.6kVAC
Isolation Resistance	IN/OUT: 50MΩ/500VDC/25°C/70%
EMC Emission	Compliance to EN55032
EMC Immunity	Compliance to EN61000-4-2, -3, -4, -5
Harmonic Current	Compliance to EN61000-3-3; EN61000-3-2

OTHERS		
DC wire and plug	Wire: 22AWG*2C, length = 1500mm	Plug: 2.5/5.5mm center positive
Net Weight / Dimensions	67g / 56.0 x 28.0 x 42.0mm (L x W x H)	

MECHANICAL SPECIFICATION



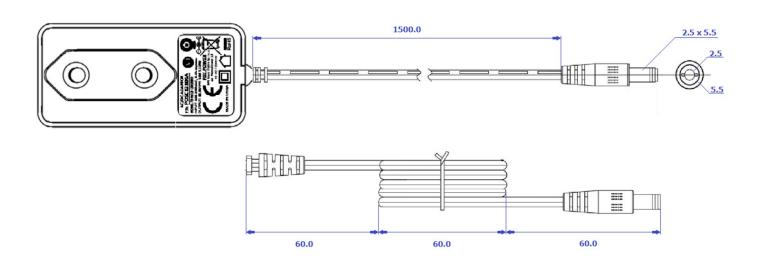


POSC12100A-WH-2555 series



12V / 1A Wall mounted type AC/DC adaptor

MECHANICAL SPECIFICATION: DC wire and plug



MODEL	DC PLUG	X [mm}	Y [mm]	Polarity
POSC12100A-WH	5.5x2.1mm	5.5	2.1	center positive
POSC12100A-2555-WH	5.5x2.5mm	5.5	2.5	center positive
POSC12100A-1335-WH	3.5x1.3mm	3.5	1.3	center positive
POSC12100A-1740-WH	4.0x1.7mm	4.0	1.7	center positive
POSC12100A-1748-WH	4.8x1.7mm	4.8	1.7	center positive
POSC12100A-CN-WH	5.5x2.1mm	5.5	2.1	center negative
POSC12100A-2555-CN-WH	5.5x2.5mm	5.5	2.5	center negative
POSC12100A-1335-CN-WH	3.5x1.3mm	3.5	1.3	center negative
POSC12100A-1740-CN-WH	4.0x1.7mm	4.0	1.7	center negative
POSC12100A-1748-CN-WH	4.8x1.7mm	4.8	1.7	center negative

 $^{1. \}textit{ All parameters NOT specially mentioned are measured at 230VAC input, rated load and 25 °C of ambient temperature.} \\$

 $^{2. \}textit{ Ripple \& noise are measured at 20MHz of bandwidth by using a 12" twisted pair-wire terminated with a 0.1 \mu F i 47 \mu F parallel capacitor.}$

 $^{{\}it 3. Tolerance includes set up tolerance, line \ regulation \ and \ load \ regulation.}$

^{4.} Setup and rise time is measured from 0 to 90% rated output voltage.

^{5.}Power supply is considered as component not indented to apply by end-user. Power supply meets safety and EMC standards however the final equipment with power supply must be re-quality to comply with EMC Directives.