

AMA36D-Y

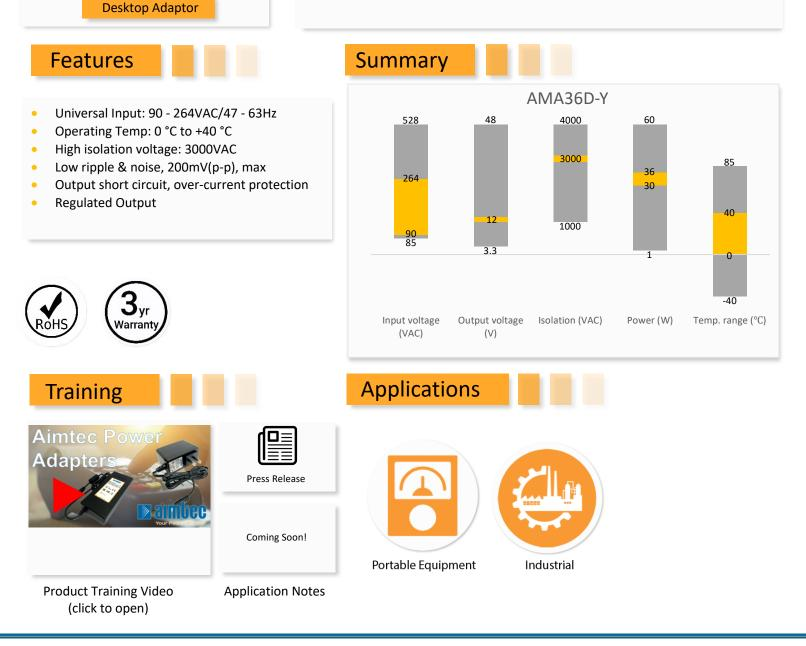
AMA36D-Y

AC Adaptor



The AMA36D-Y is a small desktop adapter offering a commercial input voltage range of 90-264VAC and output power from 30W to 36W. This adapter will offer many benefits to powering your system such as low power consumption, high efficiency, meeting IEC60950-1, FCC, Class B, CISPR22, Class B.

It also features an isolation of 3000VAC for improved reliability and system safety and comes standard with output short circuit protection (OSCP) and output over-current protection (OCP).



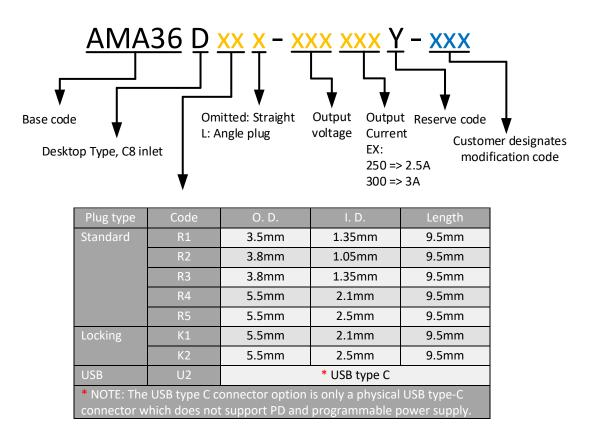
www.Aimtec.com



Models & Specifications

General Feature					
Model	Input Voltage (VAC)	Output Voltage (VDC)	Output Current max (A)	Output Power max (W)	Efficiency (%)
AMA36D-120250Y	90 - 264	12	2.5	30	87
AMA36D-120300Y	90 - 264	12	3	36	87
Place refer to below ording rule for completed part numbers. Eq. AMA2CD05, 120200V for industrial grade decision two adapter					

Please refer to below coding rule for completed part numbers. Eg. AMA36DR5-120300Y for industrial grade desktop type adaptor which comes with 5.5mm*2.5mm*9.5mm straight standard output plug.



Input Specification						
Parameters	Conditions		Minimum	Typical	Maximum	Units
Voltage range			90	100 - 240	264	VAC
Frequency			47	50 - 60	63	Hz
Input current	Vin at 100 -240VAC				1	А
Inrush current	Vin at 240VAC 36W output 36W output	30W output			50	А
				80	~	
Leakage Current	240VAC/50Hz			0.25		mA



AC Adaptor

Output Specification

Parameters	Conditions	Minimum	Typical	Maximum	Units	
Output voltage			12		VDC	
Output current	30W output	0		2.5	А	
	36W output	0		3		
Voltage regulation				±5	%	
Ripple and Noise	20 MHz bandwidth			200	mVp-p	
Start-up time	Full load, Vin at 115VAC/60Hz			3	S	
Hold-up time	90% load, Vin at 115VAC/60Hz	10			mS	
30W output model Ripple and Noise are measured at 20MHz bandwidth by using a 0.1uF (M/C) and 47uF (E/C) parallel capacitor. 36W output model Ripple and Noise are measured at 20MHz bandwidth by using a 0.1uF (M/C) and 10uF (E/C) parallel capacitor.						

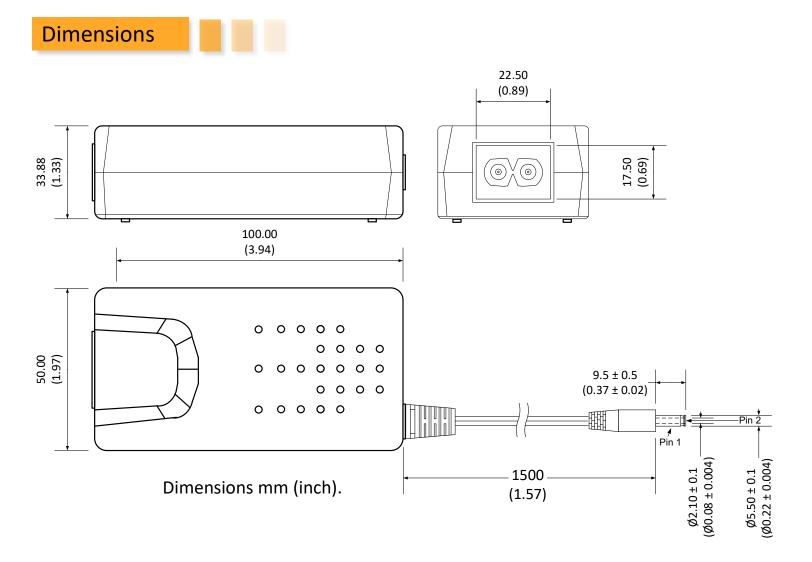
Isolation Specifications				
Parameters	Conditions	Typical	Rated	Units
Tested I/O voltage	60 sec, leakage current < 10mA		3000	VAC

General Specification Conditions **Parameters** Typical Units 0 °C **Operating temperature** 40 Storage temperature -20 70 °C **Power consumption** Vin at 100 -240VAC, no load 100 mW Non-condensing 20 90 % RH Altitude 0 2000 m Short circuit protection Continuous, auto recovery Over current protection Continuous, auto recovery Dimensions (L x W x H) 3.94 x 1.97 x 1.33 inches (100.00 x 50.00 x 33.88mm) 59.06 inches (1500 mm) Output cable length MTBF > 175 000 hrs (Telcordia SR332, t=+25°C)/Full Load All specifications in this datasheet are measured at an ambient temperature of 25°C, humidity<75%, nominal input voltage and at

rated output load unless otherwise specified.

Safety Specifications				
Parameters				
Agency approvals	cULus UL62368-1, CE EN62368-1			
Standards	Information technology Equipment	Designed to meet IEC62368-1		
	EMC - Radiated & Conducted emission	FCC, Class B CISPR22, Class B		
	Surge immunity	IEC-61000-4-5 L-N 1KV/1.2*50us 5 time, no function error.		

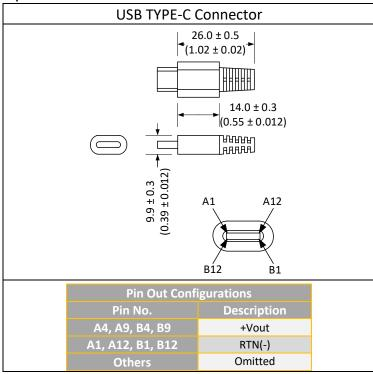




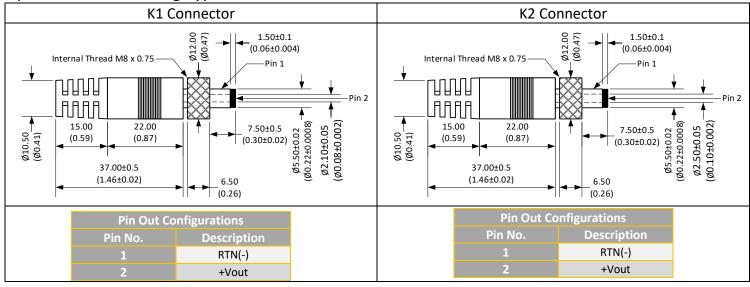
Pin Output Specifications			
Pin Output Level			
1	RTN(-)		
2	+Vout		



Optional USB Connector:



Optional Barrel Locking Type Connector:



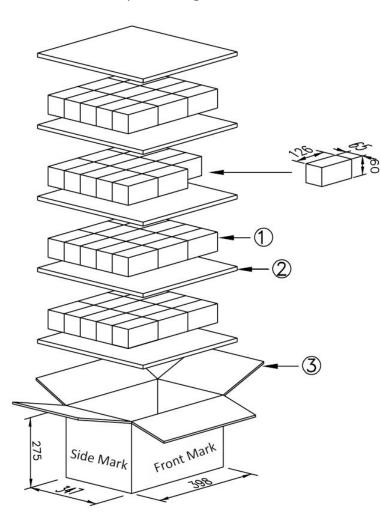
NOTE:

1. USB TYPE-C connector: Limited maximum output voltage of 20V, and maximum output current of 5A.





For US and European Plug:



Packing information:

- CARTON : L*W*H=(398*347*275) +/-5mm A=A
- CLAPBOARD : (378*325) +/-3mm B33 5PCS
- WHITE BOX : 126*65*60 C9
- Q'TY : 15*4=60PCS
- NET WEIGHT : (g)(ref)
- UNIT : mm

NOTE: 1. Datasheets are updated as needed and as such, specifications are subject to change without notice. Once printed or downloaded, datasheets are no longer controlled by Aimtec; refer to www.aimtec.com for the most current product specifications. **2.** Product labels shown, including safety agency certifications on labels, may vary based on the date manufactured. **3.** Mechanical drawings and specifications are for reference only. **4.** All specifications are measured at an ambient temperature of 25°C, humidity<75%, nominal input voltage and at rated output load unless otherwise specified. **5.** Aimtec may not have conducted destructive testing or chemical analysis on all internal components and chemicals at the time of publishing this document. CAS numbers and other limited information are considered proprietary and may not be available for release. **6.** This product is not designed for use in critical life support systems, equipment used in hazardous environments, nuclear control systems or other such applications which necessitate specific safety and regulatory standards other the ones listed in this datasheet. **7.** Warranty is in accordance with Aimtec's standard Terms of Sale available at <u>www.aimtec.com</u>. **8.** Adaptors are intended for industrial use only.