SIEMENS

Data sheet 3RH1921-2EA02



first lateral auxiliary switch 2 NC contacts, spring-type terminal, for contactors 3RT1

General technical data	
product brand name	SIRIUS
suitability for use	Contactor relay and power contactor
protection class IP on the front	IP20
ambient temperature	
 during storage 	-55 +80 °C
during operation	-25 +60 °C
mechanical service life (operating cycles) typical	10 000 000
electrical endurance (operating cycles) at AC-15 at 230 V typical	200 000
contact reliability of auxiliary contacts	1 faulty switching per 100 million (17 V, 1 mA)
insulation voltage with degree of pollution 3 at AC rated value	500 V
surge voltage resistance rated value	6 kV
Auxiliary circuit	
number of NC contacts for auxiliary contacts	
 instantaneous contact 	2
number of NO contacts for auxiliary contacts	
 instantaneous contact 	0
operational current of auxiliary contacts at AC-12	
• at 24 V	10 A
● at 230 V	10 A
• maximum	10 A
operational current	
of auxiliary contacts	
— at AC-14	
— at 125 V	6 A
— at 250 V	6 A
— at AC-15	0.4
— at 24 V	6 A
— at 230 V	6 A
— at 400 V	3 A
operational currentof auxiliary contacts at DC-12	
of auxiliary contacts at DC-12 — at 24 V	10 A
— at 24 v — at 110 V	3 A
— at 110 V — at 220 V	1A
 with 2 current paths in series at DC-12 	
— at 24 V rated value	10 A
— at 60 V rated value	10 A
— at 110 V rated value	4 A
— at 220 V rated value	2 A

— at 440 V rated value	1.3 A	
 with 3 current paths in series at DC-12 		
— at 24 V rated value	10 A	
— at 60 V rated value	10 A	
— at 110 V rated value	10 A	
— at 220 V rated value	3.6 A	
— at 440 V rated value	2.5 A	
operational current		
 of auxiliary contacts at DC-13 		
— at 24 V	6 A	
— at 60 V	2 A	
— at 110 V	1 A	
— at 220 V	0.3 A	
 with 2 current paths in series at DC-13 		
— at 24 V rated value	10 A	
— at 60 V rated value	3.5 A	
— at 110 V rated value	1.3 A	
— at 220 V rated value	0.9 A	
— at 440 V rated value	0.2 A	
 with 3 current paths in series at DC-13 		
— at 24 V rated value	10 A	
— at 60 V rated value	4.7 A	
— at 110 V rated value	3 A	
— at 220 V rated value	1.2 A	
— at 440 V rated value	0.5 A	
Installation/ mounting/ dimensions		
fastening method	snap-on mounting	
width	10 mm	
height	72.5 mm	
depth	71 mm	
	7 1 111111	
Connections/ Terminals		
type of electrical connection for auxiliary and control circuit	spring-loaded terminals	
type of connectable conductor cross-sections		
 for auxiliary contacts 		
— finely stranded		
 — with core end processing 	2x (0.5 1.5 mm²)	
 — without core end processing 	2x (0.5 2.5 mm²)	
 at AWG cables for auxiliary contacts 	2x (20 14)	
Safety related data		
product function mirror contact according to IEC 60947-4-1	Yes	
• note	with 3RT1	
product function positively driven operation according to IEC 60947-5-1	No	
Certificates/ approvals		
		Functional
General Product Approval		Safety/Safety of Machinery

Machinery



Confirmation



<u>KC</u>



Type Examination Certificate

Declaration of Conformity

Test Certificates

Marine / Shipping





Special Test Certific-<u>ate</u>







Marine / Shipping other Railway



Confirmation Vibration and Shock Special Test Certific-

<u>ate</u>

Further information

Siemens has decided to exit the Russian market (see here).

https://press.siemens.com/global/en/pressrelease/siemens-wind-down-russian-business

Siemens is working on the renewal of the current EAC certificates.

Please contact your local Siemens office on the status of validity of the EAC certification if you intend to import or offer to supply these products to an EAC relevant market (other than the sanctioned EAEU member states Russia or Belarus).

Information on the packaging

https://support.industry.siemens.com/cs/ww/en/view/109813875

Information- and Downloadcenter (Catalogs, Brochures,...)

https://www.siemens.com/ic10

Industry Mall (Online ordering system)

https://mall.industry.siemens.com/mall/en/en/Catalog/product?mlfb=3RH1921-2EA02

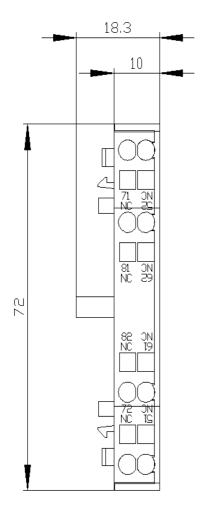
Cax online generator

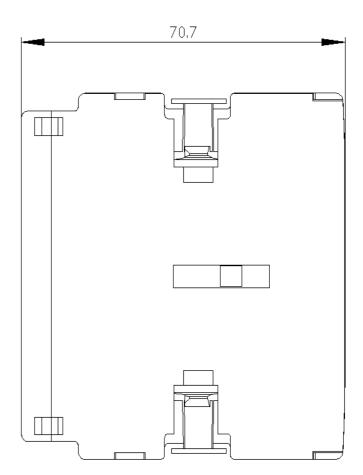
http://support.automation.siemens.com/WW/CAXorder/default.aspx?lang=en&mlfb=3RH1921-2EA02

Service&Support (Manuals, Certificates, Characteristics, FAQs,...)

https://support.industry.siemens.com/cs/ww/en/ps/3RH1921-2EA02

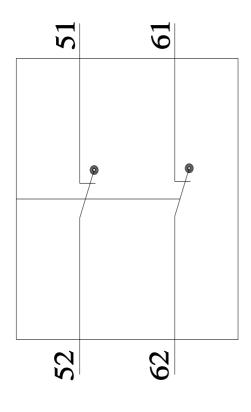
Image database (product images, 2D dimension drawings, 3D models, device circuit diagrams, EPLAN macros, ...) http://www.automation.siemens.com/bilddb/cax de.aspx?mlfb=3RH1921-2EA02&lang=en

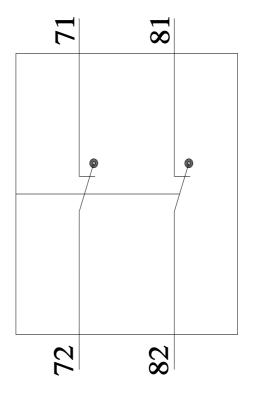




Links / left

Rechts / right





last modified: 1/18/2021 🖸