



# Datasheet

# Xitanium isolated Fixed Output (LEDset)

## Xitanium 75W 0.7-2.0A 54V 230V

### 9290 016 94206

### Xitanium isolated Fixed Output drivers are ideal for Low Voltage (LV) linear systems.

They offer ease of design-in and make the approbation process easier. The Xitanium range is built on three pillars: quality of light, reliability and flexibility. By using Xitanium LED drivers in your luminaires, you can be sure to offer your customers high quality of light without visual flicker and stroboscopic effects. The reliability of your complete lighting system is enhanced as our drivers offer specific features that protect the connected LED module, including reduced ripple current and thermal de-rating. Finally, application-oriented operating windows offer the flexibility required to provide the stable lumen output and light quality levels that lighting specifiers and architects demand.

#### Benefits

• High quality of light

• Future-proof flexibility

• High reliability

# High efficiency

- Wide operating windows output current can be adjusted via LEDset (resistor)
- Reduced ripple current for increased reliability
- SELV

**Features** 

• Suitable for Class I and Class II luminaires

### Application

### • Offices

• Retail: supermarkets, shopping malls

### Electrical input data

| Specification item           | Value  | Unit            | Condition                                    |
|------------------------------|--------|-----------------|--|
| Rated input voltage range    | 220240 | V <sub>ac</sub> | Performance range                            |
| Rated input voltage          | 230    | V <sub>ac</sub> |  |
| Rated input frequency range  | 5060   | Hz              | Performance range                            |
| Rated input current          | 0.38   | A               | @ rated output power @ rated input voltage   |
| Rated input power            | 85     | w               | @ rated output power @ rated input voltage   |
| Power factor                 | 0.98   |                 | @ maximum output power @ rated input voltage |
| Total harmonic distortion    | 6      | %               | @ maximum output power @ rated input voltage |
| Efficiency                   | 89     | %               | @ maximum output power @ rated input voltage |
| Rated input voltage DC range | 186250 | V <sub>dc</sub> | Performance range                            |
| Input voltage AC range       | 202254 | V <sub>ac</sub> | Operational range                            |
| Input frequency AC range     | 47.563 | Hz              | Operational range                            |
| Input voltage DC range       | 168275 | V <sub>dc</sub> | Operational range                            |
| Isolation input to output    | SELV   |                 |  |

### Electrical output data


| Specification item                   | Value            | Unit            | Condition                       |
|--------------------------------------|------------------|-----------------|---------------------------------|
| Regulation method                    | Constant Current |                 |                                 |
| Output voltage                       | 2754             | V <sub>dc</sub> |                                 |
| Output voltage max.                  | 60               | V               |                                 |
| Output current                       | 0.72             | А               |                                 |
| Output current tolerance ±           | 5                | %               |                                 |
| Output current ripple LF             | ≤ 4              | %               | Ripple = peak / average, < 3kHz |
| Output current ripple HF             | ≤ 4              | %               |                                 |
| Output P <sub>st</sub> <sup>LM</sup> | ≤ 0.5            |                 |                                 |
| Output SVM                           | ≤ 1              |                 |                                 |
| Output power                         | 2175             | W               |                                 |

### Electrical data controls input

| Specification item | Value | Unit | Condition |
|--------------------|-------|------|-----------|
| Control method     | Fixed |      |           |

### Wiring and Connections

| Specification item        | Value         | Unit                  | Туре   |
|---------------------------|---------------|-----------------------|--|
| Input wire cross-section  | 0.51.5 / 2016 | mm <sup>2</sup> / AWG | WAGO744, solid wire                                  |
| Input wire strip length   | 89            | mm                    |  |
| Output wire cross-section | 0.51.5 / 2016 | mm <sup>2</sup> / AWG | WAGO744, solid wire                                  |
| Output wire strip length  | 89            | mm                    |  |
| Maximum cable length      | 0.6           | m                     | Total length of wiring including LED module, one way |



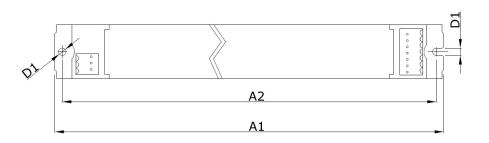
#### Insulation

| Insulation per IEC61347-1 | Input | Output+LEDset | Housing |
|---------------------------|-------|---------------|---------|
| Input                     |       | SELV          | Basic   |
| Output+LEDset             | SELV  |               | Basic   |
| Housing                   | Basic | Basic         |         |

### Dimensions and weight

| Specification item          | Value | Unit | Tolerance (mm) |
|-----------------------------|-------|------|----------------|
| Length (A1)                 | 360   | mm   |                |
| Mounting hole distance (A2) | 350   | mm   |                |
| Width (B1)                  | 30    | mm   |                |
| Height (C1)                 | 21    | mm   |                |
| Mounting hole diameter (D1) | 4.1   | mm   |                |
| Weight                      | 250   | gram |                |





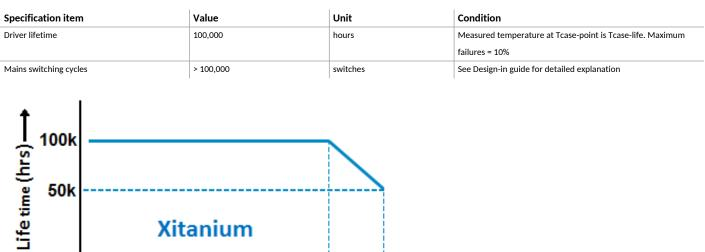
### Logistical data


| Specification item | Value                          |
|--------------------|--------------------------------|
| Product name       | Xitanium 75W 0.7-2.0A 54V 230V |
| EOC                | 871869975619200                |
| Logistic code 12NC | 9290 016 94206                 |
| EAN1 (GTIN)        | 8718699756192                  |
| EAN3               | 8718699756208                  |
| Pieces per box     | 24                             |

### Operational temperatures and humidity

| Specification item          | Value  | Unit | Condition  |
|-----------------------------|--------|------|--|
| Ambient temperature         | -20+50 | °C   | Higher ambient temperature allowed as long as Tcase-max is not |
|                             |        |      | exceeded   |
| Tcase-max                   | 75     | °C   | Lifetime 50khrs;   |
| Tcase-life                  | 65     | °C   | Lifetime 100khrs; measured at T <sub>c</sub> -point            |
| Maximum housing temperature | 110    | °C   | In case of a failure, inherent by design                       |
| Relative humidity           | 1090   | %    | Non-condensing   |

#### Lifetime





### Storage temperature and humidity

| Specification item  | Value  | Unit | Condition      |
|---------------------|--------|------|----------------|
| Ambient temperature | -25+85 | °C   |                |
| Relative humidity   | 595    | %    | Non-condensing |

### **Programmable features**

| Specification item                      | Available | Default setting | Condition   |
|---|-----------|-----------------|---|
| Set Adjustable Output Current (AOC)     | LEDset    | 700 mA          | Set the output current via LEDset, do not leave open /      |
|   |           |                 | short-circuit. See Design-In Guide for resistor value table |
| LED Module Temperature Protection (MTP) | No        |                 |   |
| Constant Light Output (CLO)             | No        |                 |   |
| DC emergency (DCemDim)                  | No        |                 |   |

### Features

| Specification item                          | Value    | Condition            |
|---|----------|----------------------|
| Open load protection                        | Yes      | Automatic recovering |
| Short circuit protection                    | Yes      | Automatic recovering |
| Over power protection                       | Yes      | Automatic recovering |
| Hot wiring                                  | No       |                      |
| Suitable for fixtures with protection class | I and II | per IEC60598         |
| Energy metering                             | No       |                      |
| Diagnostics                                 | No       |                      |

#### Inrush current

| pecification item               | Value        | Unit |        | Condition   |
|---------------------------------|--------------|------|--------|---|
| rush current I <sub>peak</sub>  | 20           | A    |        | Input voltage 230V                                    |
| rush current T <sub>width</sub> | 240          | μs   |        | Input voltage 230V, measured at 50% I <sub>peak</sub> |
| rivers / MCB 16A type B         | ≤ 24         | pcs  |        | Indicative value                                      |
|                                 |              | МСВ  | Rating | Relative number of LED drivers                        |
|                                 |              | В    | 4A     | 25%   |
|                                 |              | В    | 6A     | 40%   |
| lucek                           |              | В    | 10A    | 63%   |
| Ipeak<br>Twidth                 |              | В    | 13A    | 81%   |
| ·width                          |              | В    | 16A    | 100% (stated in datasheet)                            |
|                                 | $\backslash$ | В    | 20A    | 125%  |
| <b>↓</b> ]                      |              | В    | 25A    | 156%  |
|                                 |              | В    | 32A    | 200%  |
|                                 |              | В    | 40A    | 250%  |
|                                 |              | С    | 4A     | 42%   |
|                                 |              | С    | 6A     | 63%   |
|                                 |              | С    | 10A    | 104%  |
|                                 |              | С    | 13A    | 135%  |
|                                 |              | С    | 16A    | 170%  |
|                                 |              | С    | 20A    | 208%  |
|                                 |              |      |        |   |

### Driver touch current / protective conductor current

| Specification item                                  | Value | Unit   | Condition   |
|---|-------|--------|---|
| Typical Protective Conductor Current (ins. Class I) | 0.7   | mA rms | Acc. IEC60598-1. LED module contribution not included |

c c

С

25A

32A

40A

260% 340%

415%

### Surge immunity

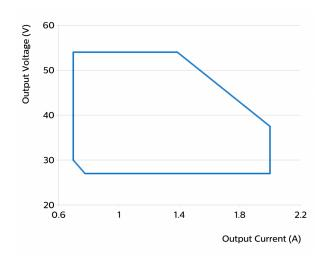
| Specification item                | Value | Unit | Condition                                   |
|-----------------------------------|-------|------|---|
| Mains surge immunity (diff. mode) | 1     | kV   | Acc. IEC61000-4-5. 2 Ohm, 1.2/50us, 8/20us  |
| Mains surge immunity (comm. mode) | 2     | kV   | Acc. IEC61000-4-5. 12 Ohm, 1.2/50us, 8/20us |

### **Application Info**

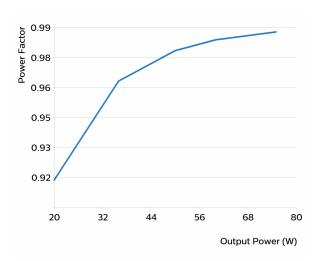
| Specification item                     | Value   |
|--|---|
| Approval marks                         | CCC / CE / EAC / EL / ENEC / RCM / SELV / TISI / UA |
| Ingress Protection classification (IP) | 20  |
| Application                            | Indoor Linear                                       |
| Mounting Type                          | Built-in  |

### Graphs

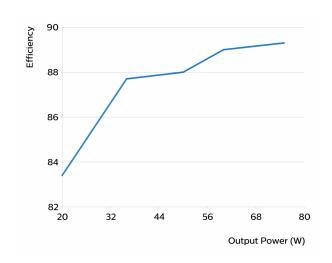
### Operating window

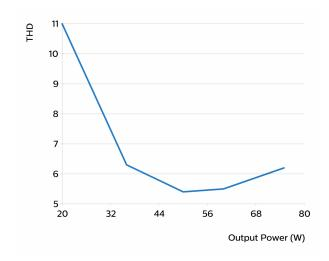


### Power factor versus output power



### Efficiency versus output power







©2020 Signify Holding, IBRS 10461, 5600 VB, NL. All rights reserved. UK importer address: Signify Commercial UK Limited, 3, Guildford Business Park, GU2 8XG.

The information provided herein is subject to change without notice. Signify does not give any representation or warranty as to the accuracy or completeness of the information included herein and shall not be liable for any action in reliance thereon. The information presented in this document is not intended as any commercial offer and does not form part of any quotation or contract, unless otherwise agreed by Signify.

Philips and the Philips Shield Emblem are registered trademarks of Koninklijke Philips N.V. All other trademarks are owned by Signify Holding or their respective owners.

Date of release: December 10, 2020 v3

www.philips.com/oem